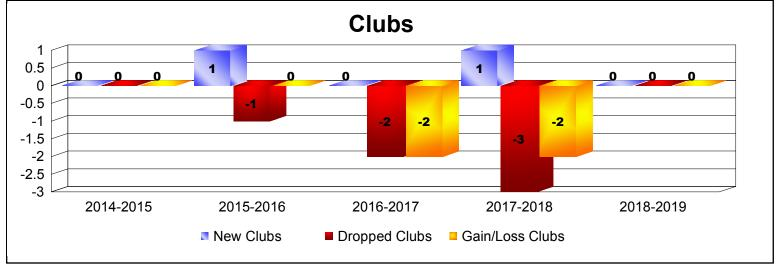
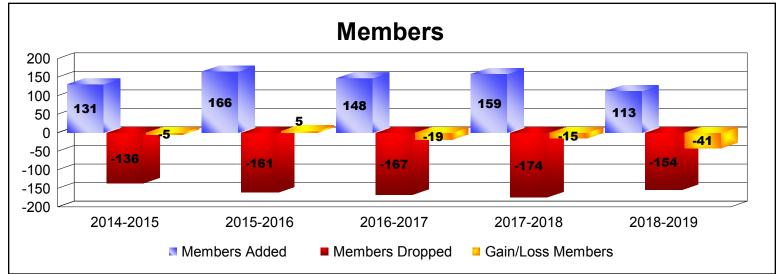
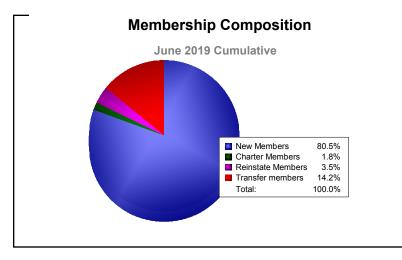
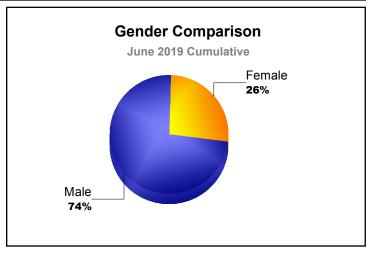
District 202 E As of June 2019 Cumulative

Year	New Clubs	Dropped Clubs	Gain/ Loss Clubs	New Members	Charter Members	Reinstate Members	Transfer Members	Total Member Added	Total Members Dropped	Gain/ Loss Members
2014-2015	0	0	0	108	1	1	21	131	-136	-5
2015-2016	1	-1	0	118	22	4	22	166	-161	5
2016-2017	0	-2	-2	113	4	12	19	148	-167	-19
2017-2018	1	-3	-2	108	26	5	20	159	-174	-15
2018-2019	0	0	0	91	2	4	16	113	-154	-41
Average	0	-1	-1	108	11	5	20	143	-158	-15









MBR0065 Page 1 of 1 10/3/2019 3:08:37PM